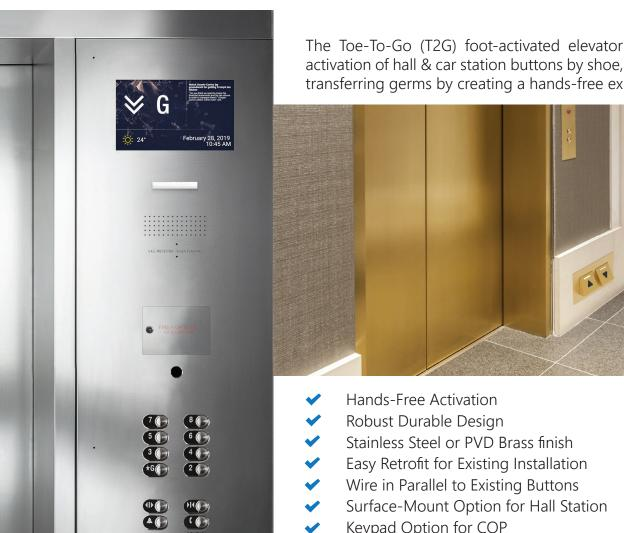
# TOE-TO-GO



# Foot-Activated Elevator Call Button



The Toe-To-Go (T2G) foot-activated elevator call button allows activation of hall & car station buttons by shoe, reducing the risk of transferring germs by creating a hands-free experience.



Keypad Option for COP







#### General Details

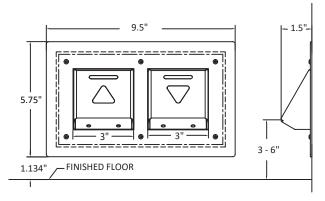
General: Robust Rocker Design to withstand abuse

Wiring: Screw terminals in parallel with hall station or car operating panel pushbuttons

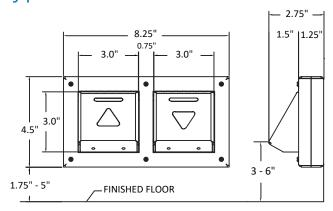
Illumination: LED-illumination in Red, Green, Blue, White or Amber

**Voltage:** Illuminated – 24V, Non-Illuminated – 120V **Cleaning:** Wipe down with a damp cloth and mild soap

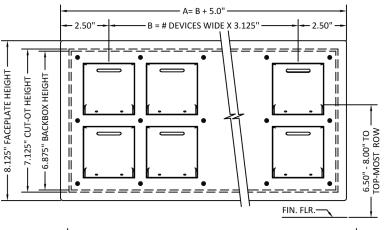
#### Typical Hall Station (Flush)



### Typical Hall Station (Surface)



# Typical Car Station (Flush)



6.50" - 8.C	Key

DOUBLE-ROW FACEPLATE & BACKBOX WIDTHS					
FLOORS	FACEPLATE	BACKBOX	CUT-OUT		
4	8.125"	6.875"	7.125"		
6	11.250"	10.000"	10.250"		
8	14.375"	13.125"	13.375"		
10	17.500"	16.250"	16.500"		
12	20.625"	19.375"	19.625"		
14	23.750"	22.500"	22.750"		
16	26.875"	25.625"	25.750"		

Keypad option available.

			A= B + 5.0"  B = # DEVICES X 3.125"  2.50"  A= B + 5.0"  D= 2.50"		
5.00" PLATE HT	4.00" CUT-OUT HT	3.75" BOX HT	FIN. FLR.	L dVT →	

SINGLE-ROW FACEPLATE & BACKBOX WIDTHS					
FLOORS	FACEPLATE	BACKBOX	CUT-OUT		
2	8.125"	6.875"	7.125"		
3	11.250"	10.000"	10.250"		
4	14.375"	13.125"	13.375"		
5	17.500"	16.250"	16.500"		
6	20.625"	19.375"	19.625"		
7	23.750"	22.500"	22.750"		
8	26.875"	25.625"	25.750"		

Keypad option available.

This publication is for general informational purposes only. Product design is subject to change without notice. Actual product colors, finishes and specifications may vary from graphical representations.

Presented by Lift Solutions Elevator on behalf of MAD Elevator Inc.

Copyright © 2020 MAD Elevator Inc.



www.liftsolutions.net

Scan our QR code to learn more about our Fixtures

888.2777.8310

info@liftsolutions.net

1806 S. Lake Stevens Rd Lake Stevens, WA 98258